

D25-F-BO-V1AV

1. Description:


D25-BO-V1AV is a simple DB25 vertical connector breakout board. It brings all 25 pins of a DB25 connector to screw terminal blocks or headers for easy testing, prototyping and breadboard connection. For breadboard connections, user can use the two 13pin headers on both sides of the breakout board to connect to the breadboard for a steady connection.

2. Features:

- All 26 pins (including shield) of a DB25 connector brought out to headers
- Various connecting method chosen by users.
- 0.9"(22.86mm)X2.72"(69.0mm) board dimensions
- 2 X 3.0mm mounting holes

3. Parts:

- 1pc X **D25-BO-V1AV PCB**
- 1pc X D25 Female Vertical Connector (for D25-F-BO-V1AV only)
- 1pc X D25 Male Vertical Connector (for D25-M-BO-V1AV only)
- 2pc X 8pin0.1"(2.54mm) spacing terminal block
- 2pc X 5pin0.1"(2.54mm) spacing terminal block
- 1pc X 26pin0.1"(2.54mm) header



D25-M-BO-V1AV




Figure 1: Parts inside the kit (Note: the module is not assembled, user can decide which connection to use on the module.)



Figure 2: Various connectors chosen by user








Figure 3: Attaching the D25-BO-V1AV on a breadboard

Caution!! When assembling the D25-BO-V1AV, please make sure you place the connector on the right side.



Related products from eLabGuy:



D25-F-BO-V2A



D25-M-BO-V2A



D25-F-BO-V1BS



D25-M-BO-V1BS